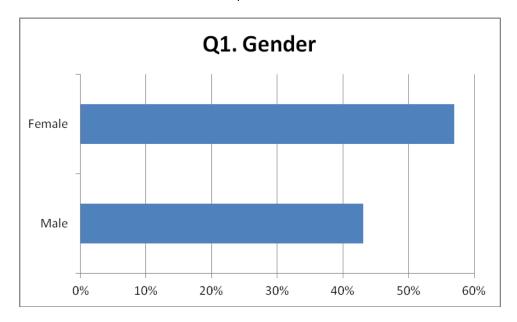
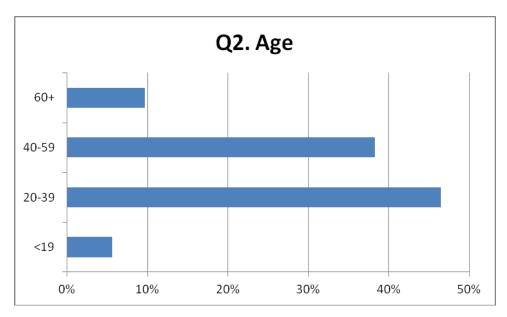
#### GUNGAHLIN PLANNING REFRESH SURVEY RESULTS

Q1. Gender



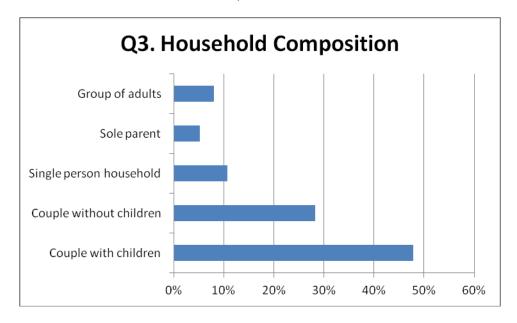
Answer Choices	Responses		
Male	43%	317	
Female	57%	419	
Total		736	

Q2. Age



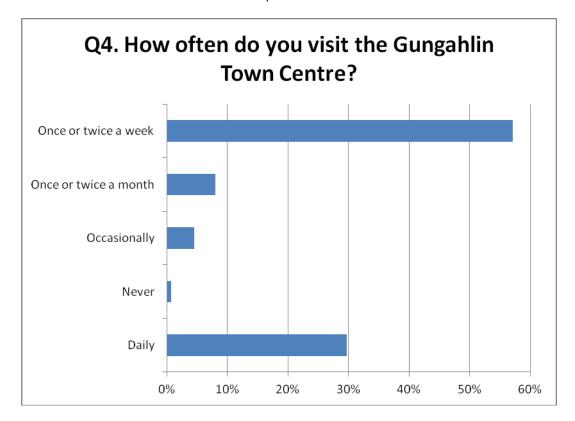
Answer Choices	Responses	
<19	6%	41
20-39	46%	341
40-59	38%	281
60+	10%	71
Total		734

## Q3. Household composition



Answer Choices	Responses	
Couple with children	48%	327
Couple without children	28%	193
Single person household	11%	73
Sole parent	5%	36
Group of adults	8%	55
Total		684

### Q4. How often do you visit the Gungahlin Town Centre?

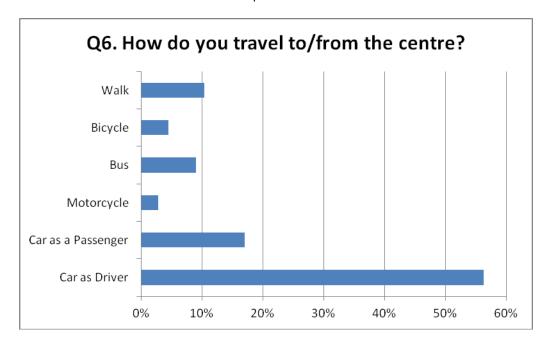


Answer Choices	Responses		
Daily	30%	216	
Never	1%	5	
Occasionally	5%	33	
Once or twice a month	8%	58	
Once or twice a week	57%	416	
Total		728	

## Q5. What have you done on your last few trips to the Gungahlin Town Centre?

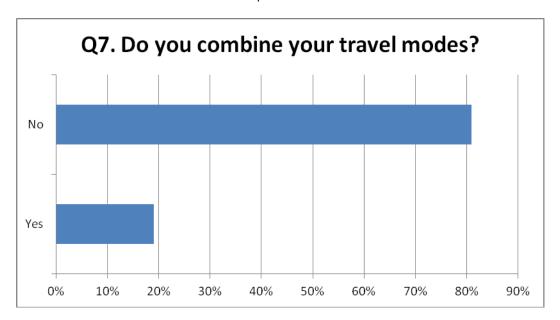
Answer Choices	Responses	
Shopping, supermarkets, hardware stores	53% 634	
Services, medical appointments, bank, post office	9%	112
Restaurants, cafes, take-away	19%	227
Bus transit	4%	49
Work, school, childcare	5% 55	
Recreation, leisure centre, playgrounds, gym	4% 50	
Community facilities, library, churches	3% 39	
Entertainment	2% 18	
Home	0% 4	
Total		687

## Q6. How do you usually travel to and from the centre?



Answer Choices	Responses	
Car as Driver	56%	625
Car as a Passenger	17%	189
Motorcycle	3%	31
Bus	9%	100
Bicycle	5%	50
Walk	10%	115
Total		741

## Q7. Do you combine your travel modes?

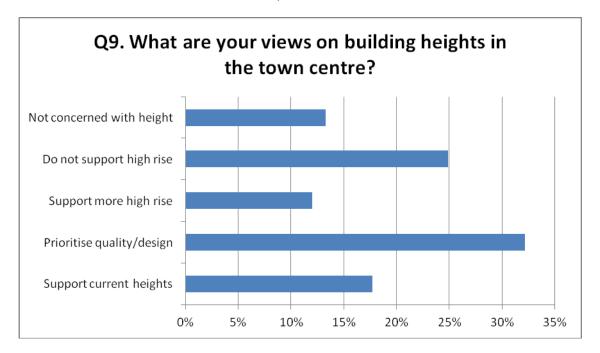


Answer Choices	Responses		
Yes	19%	137	
No	81%	583	
Total		720	

## Q8. How do you combine your travel modes?

Answer Choices	Responses	
Car and bus	30%	32
Car and walk	14%	15
Car and cycle	13%	14
Bus and cycle	7%	8
Passenger and driver	3%	3
Bus and walk	28%	30
Walk and cycle	5%	5
Total		120

#### Q9. What are your views on building heights in the town centre?



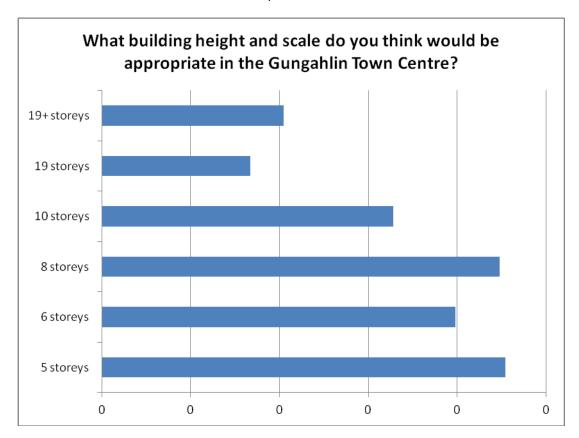
Answer Choices	Responses		
Support current heights	18%	165	
Prioritise quality/design	32%	300	
Support more high rise	12%	112	
Do not support high rise	25%	232	
Not concerned with height	13%	124	
Total		743	

## Q10. If you do want high-rise buildings, where are the most appropriate locations?

Answer Choices Responses			
1A	6%	18	
1B	6%	20	
2A	7%	23	
2B	11%	34	
3A	3%	9	
3B	2%	6	
4A	7%	21	
4B	2%	5	
In the town centre	22%	68	
All precincts	6%	17	
Near the light rail network	8%	25	
On the periphery of the town centre	6%	20	
At Yerribi Ponds	2%	5	
Near the lake	1%	3	
In other town centres	9%	28	
Depends on design	2%	6	
Total		308	

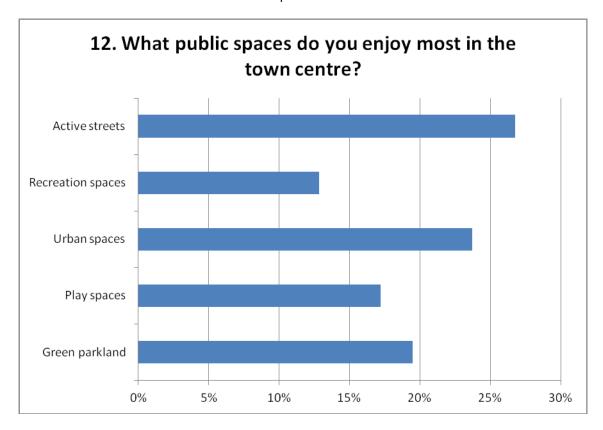
# Q11. Looking at the photos above, what building height and scale do you think would be appropriate in the Gungahlin Town Centre?





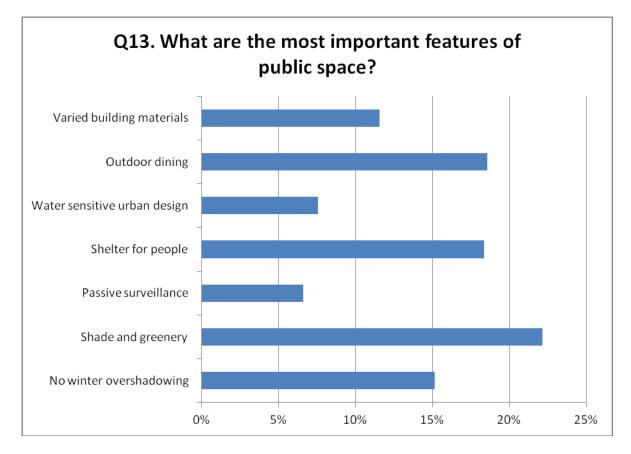
Answer Choices	Responses		
5 storeys	23%	209	
6 storeys	20%	183	
8 storeys	22%	206	
10 storeys	16%	151	
19 storeys	8%	77	
20+ storeys	10%	94	
Total		674	

#### Q12. What public spaces do you enjoy most in the town centre?



Answer Choices	1	2	3	4	5	%
Green parkland	89	112	173	130	80	19%
Play spaces	59	91	145	165	122	17%
Urban spaces	176	193	83	80	70	24%
Active recreation spaces	22	41	114	140	259	13%
Active streets	272	167	79	55	31	27%

## Q13. In town centres with denser buildings, what are the most important features of public space?

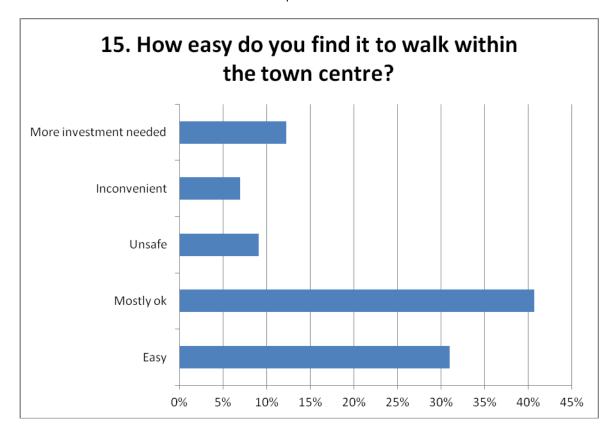


Answer Choices	1	2	3	4	5	%
No winter overshadowing	105	90	73	84	61	15%
Planting that provides shade	172	127	130	73	44	22%
Overlook from buildings	11	25	50	85	106	7%
Shelter for people	100	139	98	96	72	18%
Water sensitive urban design	20	33	59	68	123	8%
Opportunities for outdoor dining	160	87	93	71	63	19%
Variation in building materials	45	75	81	86	78	12%

## Q14. What is important to you for Gungahlin's public spaces?

Answer Choices	Responses	
Accessibility	11%	70
Community focused, family friendly	5%	34
Solar access, shade, wind/rain protection	6%	37
Lighting, safety	8%	55
Green open spaces	20%	131
Attractive design, interesting	7%	45
Vibrant, active space	9%	62
Parking	4%	24
Seating, facilities	6%	38
Clean, maintained	5%	34
Sustainable	1%	6
Cafes, restaurants, outdoor seating	8%	56
Child-friendly, playgrounds	5%	33
Connections between spaces	2%	15
Less traffic, noise, congestion	4%	24
Total		489

### Q15. How easy do you find it to walk within the town centre?

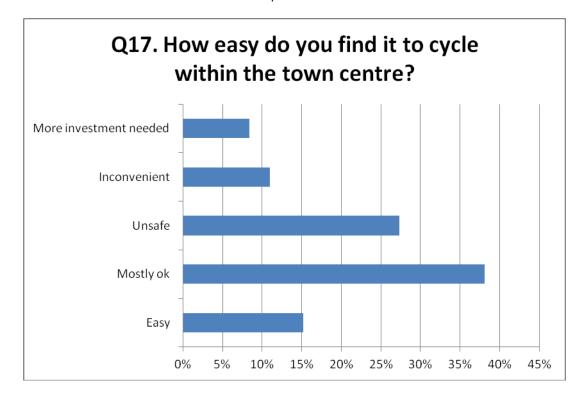


Answer Choices	Responses			
Easy	31%	195		
Mostly ok	41%	256		
Unsafe	9%	57		
Inconvenient	7%	44		
More investment needed	12%	77		
Total		629		

## Q16. Any further comments?

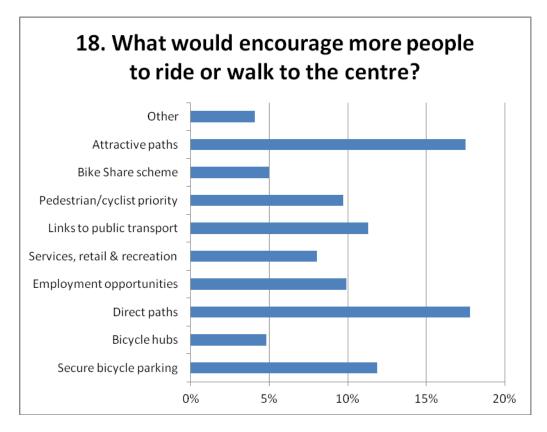
Answer Choices	Responses	
More crossings and traffic calming measures	14%	27
Sheltered connections between shopping centres	14%	26
Close Hibberson Street to traffic	16%	30
Parking is a problem	3%	6
Better design of outdoor spaces	6%	12
Problems with traffic, congestion and speeding	14%	26
Need to improve connections to suburbs	6%	12
Need separate bike paths	2%	4
Improve night-time activation and outdoor dining	2%	4
Total		188

### Q17. How easy do you find it to walk within the town centre?



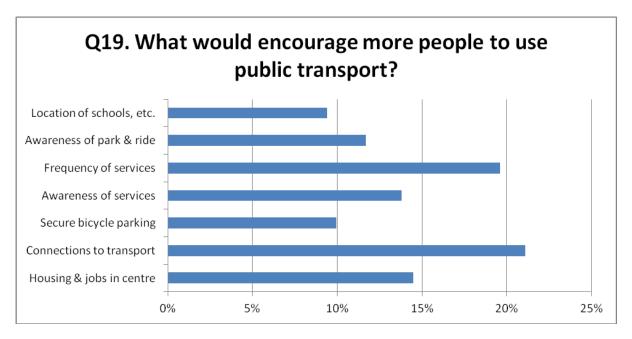
Answer Choices	Responses			
Easy	15%	69		
Mostly ok	38%	173		
Unsafe	27%	124		
Inconvenient	11%	50		
More investment needed	8%	38		
Total		454		

## Q18. What do you think would encourage more people to ride or walk to the centre?



Answer Choices	Responses	
Secure bicycle parking	12%	241
Bicycle hubs	5%	98
Direct paths	18%	361
Employment opportunities	10%	201
Services, retail & recreation	8%	163
Links to public transport	11%	229
Pedestrian/cyclist priority	10%	197
Bike Share scheme	5%	101
Attractive paths	17%	355
Other	4%	83
Total		383

## Q19. What do you think would encourage more people to use public transport?



Answer Choices	1	2	3	4	5	6	7	%
More people living and working in the centre	126	48	78	48	40	60	87	14%
Improved connections to public transport	203	156	81	39	21	16	13	21%
Secure bicycle parking	15	38	55	60	102	88	99	10%
Greater awareness of the public transport services available	32	74	100	105	82	58	28	14%
Improved frequency of public transport services after hours and on weekends	159	143	89	51	40	32	9	20%
Greater awareness of the park and ride facilities available	20	45	71	102	88	97	44	12%
Improved location of schools, child care etc.	21	39	42	57	68	83	159	9%